TEACHER REPORT

Name of Teacher	Kan Min-Yen
Module	CS3244-Machine Learning (TUTORIAL)
Academic Year/Sem	2019/2020 - SEM 1
Department	COMPUTER SCIENCE
Faculty	SCHOOL OF COMPUTING

Raters	Student
Responded	26
Invited	61
Response Ratio	43%

Note:

Class Size = Invited; Response Size = Responded; Response Rate = Response Ratio

A. GUIDELINES FOR INTERPRETING THE REPORT

The teacher evaluation report is for developmental purposes and is meant to help identify strengths and areas for improvement. Please consider the following recommendations that will aid in interpreting the results:

- 1. Examine the report by taking note of patterns in order to consider how best to act on the feedback your students have taken the time to provide. Use the reflection section at the end to reflect upon how you might act on the feedback.
- These evaluations stem from student perception and thus constitute one source of evidence among others as to the quality of your teaching. Any response to the feedback should be based on the most representative results rather than on outlying responses.
- 3. Upon getting a general sense as to what has gone well, and which areas may require attention and improvement, it is important to drill down to the related questions. These questions can help guide future action if feedback from students suggest areas for improvement.
- 4. Keep both the likert scale and written comments in mind while reading through the report. High scores (4+) suggest student consensus indicating a strength. On the other hand, low scores (2-) should be considered as an area that requires immediate developmental focus based on student feedback.

B. NOMINATION FOR TEACHING AWARDS

Response Count

3

I would like to nominate Kan Min-Yen for teaching awards

Comment

- Approachable and knowledgeable

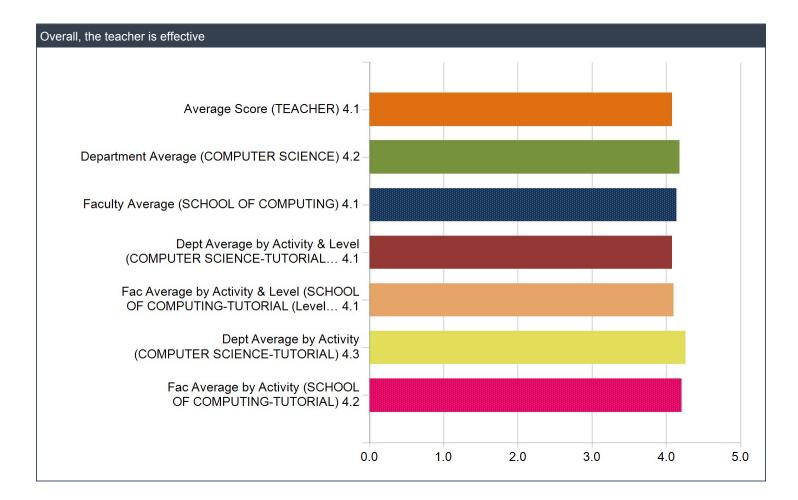
- he is good
- Explains concepts really well

C. STUDENT FEEDBACK SCORES

(i) Rating Score

Question		age Score ACHER)	Department Average (COMPUTER SCIENCE)		Faculty Average (SCHOOL OF COMPUTING)	
	Mean	Standard Deviation	Mean	Standard Deviation	Mean	Standard Deviation
Overall, the teacher is effective.	4.1	0.8	4.2	0.9	4.1	0.9

Question	Average Score (TEACHER)	Dept Average by Activity & Level (COMPUTER SCIENCE- TUTORIAL (Level 3000))	Fac Average by Activity & Level (SCHOOL OF COMPUTING- TUTORIAL (Level 3000))	Dept Average by Activity (COMPUTER SCIENCE- TUTORIAL)	Fac Average by Activity (SCHOOL OF COMPUTING- TUTORIAL)
	Mean	Mean	Mean	Mean	Mean
Overall, the teacher is effective.	4.1	4.1	4.1	4.3	4.2



Question		age Score ACHER)	A\ (COI	oartment /erage MPUTER IENCE)	Faculty Average (SCHOOL OF COMPUTING)	
	Mean	Standard Deviation	Mean	Standard Deviation	Mean	Standard Deviation
The teacher has enhanced my thinking ability.	4.1	0.7	4.2	0.9	4.1	0.9
The teacher provided timely and useful feedback.	4.0	0.9	4.2	0.9	4.1	0.9
The teacher has increased my interest in the subject.	4.2	0.8	4.1	0.9	4.1	1.0
Average of Q1-Q3	4.1	0.8	4.1	-	4.1	-

Question	Average Score (TEACHER)	Dept Average by Activity & Level (COMPUTER SCIENCE- TUTORIAL (Level 3000))	Fac Average by Activity & Level (SCHOOL OF COMPUTING- TUTORIAL (Level 3000))	Dept Average by Activity (COMPUTER SCIENCE- TUTORIAL)	Fac Average by Activity (SCHOOL OF COMPUTING- TUTORIAL)
	Mean	Mean	Mean	Mean	Mean
The teacher has enhanced my thinking ability.	4.1	4.1	4.1	4.2	4.2
The teacher provided timely and useful feedback.	4.0	4.1	4.1	4.3	4.2
The teacher has increased my interest in the subject.	4.2	4.0	4.0	4.2	4.1
Average of Q1-Q3	4.1	4.1	4.1	4.2	4.2

Department Specific Questions

Question		age Score ACHER)	Av (COI	oartment verage MPUTER IENCE)
	Mean	Standard Deviation	Mean	Standard Deviation
The teacher has enhanced my ability to communicate the subject material.	4.1	0.7	4.1	0.8

Question		age Score ACHER)	A (COI	oartment verage MPUTER IENCE)
	Mean	Standard Deviation	Mean	Standard Deviation
The teacher's attitude and approach encouraged me to think and work in a creative and independent way.	4.1	0.8	4.1	0.9

Question		age Score ACHER)	Av (COI	oartment verage MPUTER IENCE)
	Mean	Standard Deviation	Mean	Standard Deviation
The teacher cares about student development and learning.	4.1	0.8	4.2	0.8

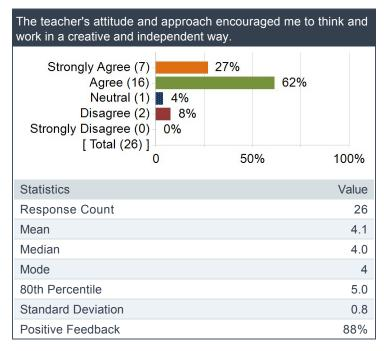
(ii) Distribution of Responses and Additional Statistics

1. The teacher has enhance	ed my th	ninking ability.		2. The teacher provided tin	nely and u	seful feedback.	
Disagree (0)	0% 0%	27% 54% 19%		Strongly Agree (8) Agree (13) Neutral (3) Disagree (2) Strongly Disagree (0) [Total (26)]		31% 50%	
[lotal (20)] 0		50%	100%	0		50%	100%
Statistics			Value	Statistics			Value
Response Count			26	Response Count			26
Mean			4.1	Mean			4.0
Median			4.0	Median			4.0
Mode			4	Mode			4
80th Percentile			5.0	80th Percentile			5.0
Standard Deviation			0.7	Standard Deviation			0.9
Depitive Feedback			81%	Desitive Feedback			040/
Positive Feedback			81%	Positive Feedback			81%
3. The teacher has increase	ed my ir	nterest in the subj		4. Overall, the teacher is ef	fective.		81%
3. The teacher has increase Strongly Agree (10) - Agree (11) - Neutral (4) - Disagree (1) - Strongly Disagree (0) -	4%	38% 42%		4. Overall, the teacher is ef Strongly Agree (8) Agree (13) Neutral (4) Disagree (1) Strongly Disagree (0)	4%	31% 50%	81%
3. The teacher has increase Strongly Agree (10) - Agree (11) - Neutral (4) - Disagree (1) -	4%	38% 42%		4. Overall, the teacher is ef Strongly Agree (8) Agree (13) Neutral (4) Disagree (1)	4% 0%	50%	100%
3. The teacher has increase Strongly Agree (10) - Agree (11) - Neutral (4) - Disagree (1) - Strongly Disagree (0) - [Total (26)]	4%	38% 42% 5%	ect.	4. Overall, the teacher is ef Strongly Agree (8) Agree (13) Neutral (4) Disagree (1) Strongly Disagree (0) [Total (26)]	4% 0%	50%	
3. The teacher has increase Strongly Agree (10) - Agree (11) - Neutral (4) - Disagree (1) - Strongly Disagree (0) - [Total (26)] 0	4%	38% 42% 5%	ect. 100%	4. Overall, the teacher is ef Strongly Agree (8) Agree (13) Neutral (4) Disagree (1) Strongly Disagree (0) [Total (26)] 0	4% 0%	50%	100%
3. The teacher has increase Strongly Agree (10) Agree (11) Neutral (4) Disagree (1) Strongly Disagree (0) [Total (26)] 0 Statistics	4%	38% 42% 5%	ect. 100% Value	4. Overall, the teacher is ef Strongly Agree (8) Agree (13) Neutral (4) Disagree (1) Strongly Disagree (0) [Total (26)] 0 Statistics	4% 0%	50%	100% Value
3. The teacher has increase Strongly Agree (10) Agree (11) Neutral (4) Disagree (1) Strongly Disagree (0) [Total (26)] 0 Statistics Response Count	4%	38% 42% 5%	ect. 100% Value 26	4. Overall, the teacher is ef Strongly Agree (8) Agree (13) Neutral (4) Disagree (1) Strongly Disagree (0) [Total (26)] 0 Statistics Response Count	4% 0%	50%	100% Value 26
3. The teacher has increase Strongly Agree (10) Agree (11) Neutral (4) Disagree (1) Strongly Disagree (0) [Total (26)] 0 Statistics Response Count Mean	4%	38% 42% 5%	ect. 100% Value 26 4.2	4. Overall, the teacher is ef Strongly Agree (8) Agree (13) Neutral (4) Disagree (1) Strongly Disagree (0) [Total (26)] 0 Statistics Response Count Mean	4% 0%	50%	100% Value 26 4.1
3. The teacher has increase Strongly Agree (10) Agree (11) Neutral (4) Disagree (1) Strongly Disagree (0) [Total (26)] 0 Statistics Response Count Mean Median	4%	38% 42% 5%	ect. 100% Value 26 4.2 4.0	4. Overall, the teacher is ef Strongly Agree (8) Agree (13) Neutral (4) Disagree (1) Strongly Disagree (0) [Total (26)] 0 Statistics Response Count Mean Median	4% 0%	50%	100% Value 26 4.1 4.0
3. The teacher has increase Strongly Agree (10) Agree (11) Neutral (4) Disagree (1) Strongly Disagree (0) [Total (26)] 0 Statistics Response Count Mean Median Mode	4%	38% 42% 5%	ect. 100% Value 26 4.2 4.0 4	4. Overall, the teacher is ef Strongly Agree (8) Agree (13) Neutral (4) Disagree (1) Strongly Disagree (0) [Total (26)] 0 Statistics Response Count Mean Median Mode	4% 0%	50%	100% Value 26 4.1 4.0 4

The teacher has enhanced my ability to communicate the subject material.

The teacher has enhanced my ability to communicate the subject material.							
Strongly Agree (7) Agree (14) Neutral (5) Disagree (0) Strongly Disagree (0) [Total (26)]		100%					
Otatiatian							
Statistics		Value					
Response Count		26					
Mean		4.1					
Median		4.0					
Mode		4					
80th Percentile		5.0					
Standard Deviation		0.7					
Positive Feedback		81%					

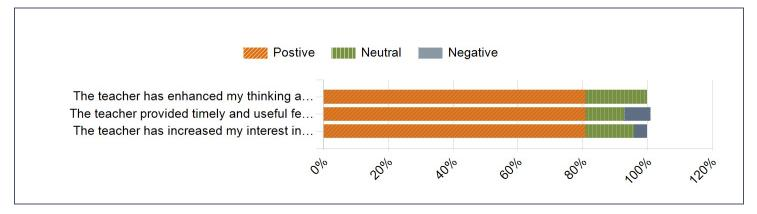
The teacher's attitude and approach encouraged me to think and work in a creative and independent way.



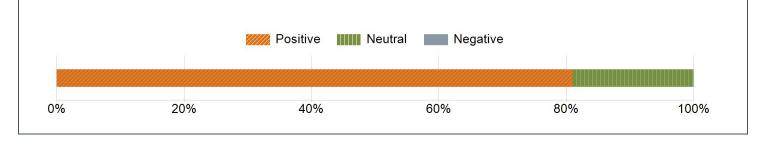
The teacher cares about student development and learning.

The teacher cares about student development and learning.									
Strongly Agree (8) Agree (13) Neutral (4) Disagree (1) Strongly Disagree (0) [Total (26)] 0	31% 5% 50%	100%							
Statistics		Value							
Response Count		26							
Mean		4.1							
Median		4.0							
Mode		4							
80th Percentile		5.0							
Standard Deviation		0.8							
Positive Feedback		81%							

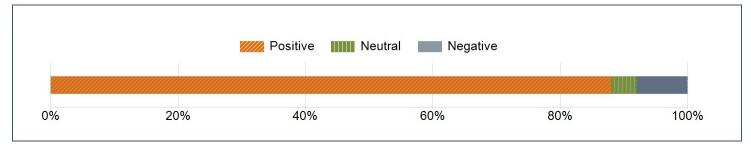
(iii) Scale Distribution of Responses



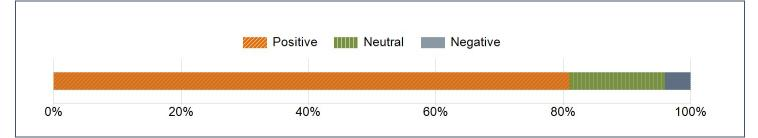
The teacher has enhanced my ability to communicate the subject material.



The teacher's attitude and approach encouraged me to think and work in a creative and independent way.



The teacher cares about student development and learning.



(iv) Rating Scores vs. Gender

Question	М	F	Overall
The teacher has enhanced my thinking ability.	4.1	3.8	4.1
The teacher provided timely and useful feedback.	4.1	3.5	4.0
The teacher has increased my interest in the subject.	4.2	3.8	4.2

D. STRENGTHS

What are Kan Min-Yen's strengths?

Comments
Friendly
Approachable and knowledgeable
Reinforces concepts rather than just going through tutorials only. Encourages discussion.
Nil

E. AREAS FOR IMPROVEMENT

What improvements would you suggest to Kan Min-Yen?

Comments
Nil
Would be good to finish going through all the tutorial questions within the short time allocated.
Nil

F. SELF-REFLECTION

- 1. When comparing these results to the previous year's results, what areas have shown improvement?
- 2. What areas remain to be improved and what are the necessary steps / actions to do so?
- 3. Are there colleagues who could potentially guide me?
- 4. Are there issues that require departmental or institutional support?